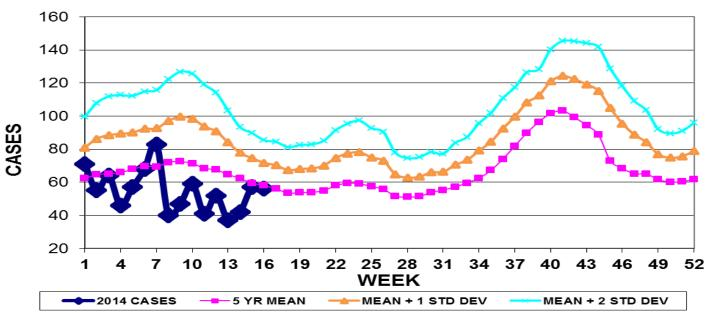
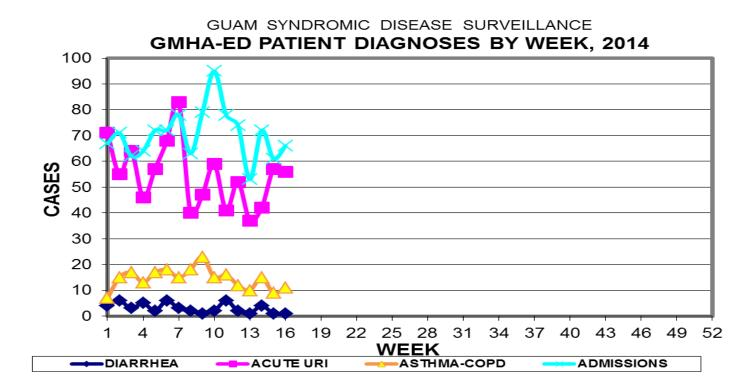
INFECTION CONTROL DEPARTMENT GUAM MEMORIAL HOSPITAL AUTHORITY GUAM EPIDEMIOLOGY NEWSLETTER

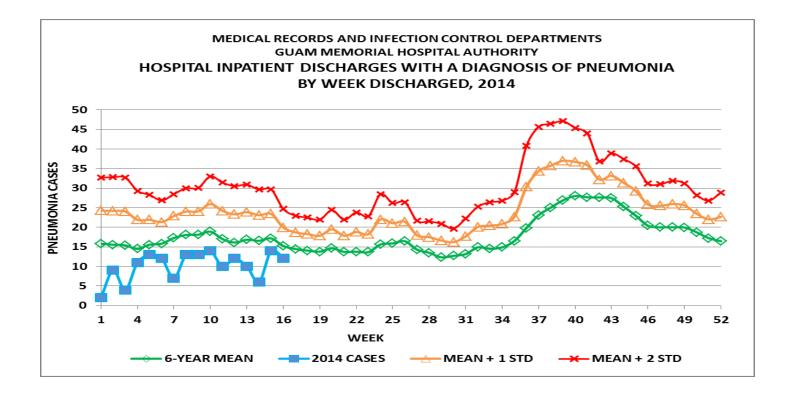
REPORT FOR WEEK ENDING: 4/19/2014 (Reporting week 2014-16)

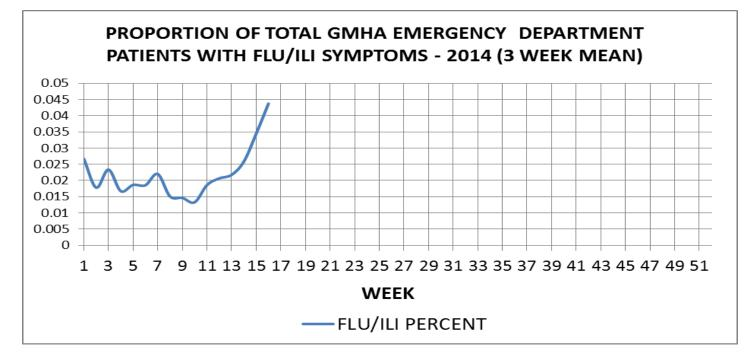
GUAM REPORTS



GUAM ACUTE RESPIRATORY INFECTION SURVEILLANCE 2014; GMHA-EMERGENCY DEPARTMENT PATIENTS BY WEEK SEEN







GUAM SENTINEL PHYSICIAN INFLUENZA SURVEILLANCE

REPORTS OF INFLUENZA OR INFLUENZA-LIKE ILLNESSES RECEIVED FOR THE WEEK ENDING 4/19/14 Three cases reported by sentinel physicians

Bureau of Communicable Disease Control Guam Department of Public Health & Social Services H1N1 INFLUENZA SURVEILLANCE, WEEK 16, 2014 NO CASES OF H1N1 REPORTED FOR WEEK 16 Cumulative 2014: 0 civilian & 0 military cases

INFECTION CONTROL DEPARTMENT GUAM MEMORIAL HOSPITAL AUTHORITY HOSPITALIZATIONS FOR INFLUENZA A BY AGE AND MORBIDITY REPORTING WEEK

AGE	7	8	9	10	11	12	13	14	15	16	TOTAL
0-4						1					1
5-18											
19-24											
25-49											
50-64											1
65+											
TOTAL	0	0	0	0	0	1	0	0	0	0	2

Bureau of Communicable Disease Control Guam Department of Public Health & Social Services ISLAND-WIDE COMMUNICABLE DISEASE REPORT

REPORTS RECEIVED FOR THE WEEK ENDING 4/19/2014

Chlamydia trachomatis	21
E. coli MDR	1
Gonorrhea	4
HPV	1
Influenza A	1
Klebsiella pneumoniae MDR, ESBL+	2
MRSA	5
Salmonellosis	1
Streptococcal sore throat	19
Streptococcal disease, other than SST	1

INFECTION CONTROL DEPARTMENT GUAM MEMORIAL HOSPITAL AUTHORITY GMHA-EMERGENCY DEPARTMENT CLINICAL DIAGNOSES OF INFLUENZA OR FLU-SYNDROME BY WEEK AND PATIENT'S VILLAGE OF RESIDENCE, 2013

(Villages listed geographically from northern-most to southern-most)

						NEEK						
VILLAGE	7	8	9	10	11	12	13	14	15	16	TOTAL	2014 RATE
Yigo	1	0	2	0	0	3	1	3	2	2	20	96.38
Dededo	2	0	0	4	2	4	1	4	5	9	54	118.93
Tamuning	2	1	2	0	2	3	0	4	5	5	30	1150.84
Barrigada	1	0	1	2	1	1	4	0	0	1	16	178.43
Mangilao	2	0	1	2	2	0	0	0	3	1	14	91.22
M-T-M	0	0	1	0	0	0	2	0	0	2	9	130.53
Hagatna	0	0	0	0	0	0	1	0	0	1	3	282.49
Agaña Hts	0	0	0	0	0	0	0	0	0	0	1	25.99
Sinajana	1	0	0	1	0	0	0	0	1	0	5	190.91
Chalan Pago-Ordot	0	0	0	1	0	0	1	1	1	1	8	116.08
Asan-Maina	0	0	0	0	0	0	0	0	0	0	0	0
Piti	0	0	0	0	0	0	0	0	0	0	2	136.15
Santa Rita	0	0	1	0	0	0	0	0	1	0	2	32.54
Agat	0	0	0	0	0	0	0	0	0	0	1	20.13
Yona	1	0	0	1	0	0	1	0	2	0	7	106.92
Talofofo	2	0	0	0	0	0	0	0	0	1	6	194.74
Inarajan	0	0	0	0	0	0	0	0	1	0	3	130.66
Merizo	0	0	0	0	0	0	0	1	0	0	2	107.01
Umatac	1	0	0	0	0	0	0	0	0	1	2	253.16
Tourist	2	0	0	1	2	0	0	0	0	0	6	
Unknown	0	0	0	0	0	0	0	0	2	0	2	
TOTAL	15	1	8	12	9	11	11	15	23	24	193	119.88

WEEK

NOTE: Rate = cases per 100,000 population for the specified period.

INFLUENZA/ILI ACTIVITY LEVEL - Widespread (More than half of villages affected)

(ACTIVITY LEVELS: No activity, Sporadic, Local, Regional, Widespread)

GUAM ANIMAL DISEASE (ZOONOSES) REPORTS

REPORTS RECEIVED FOR THE WEEK ENDING 4/12//2014

Anaplasmosis – 3 canine, Babesiosis – 1 canine, Ehrlichiosis – 2 canine