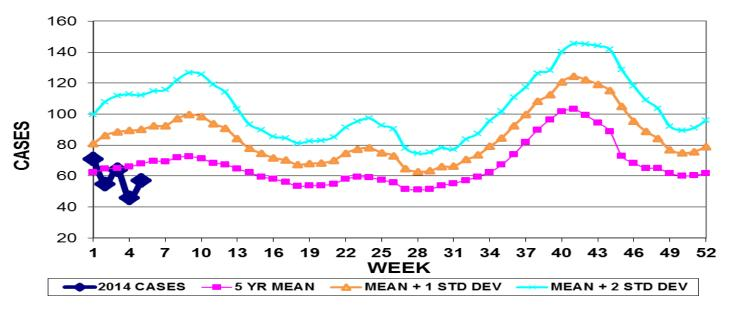
### INFECTION CONTROL DEPARTMENT GUAM MEMORIAL HOSPITAL AUTHORITY

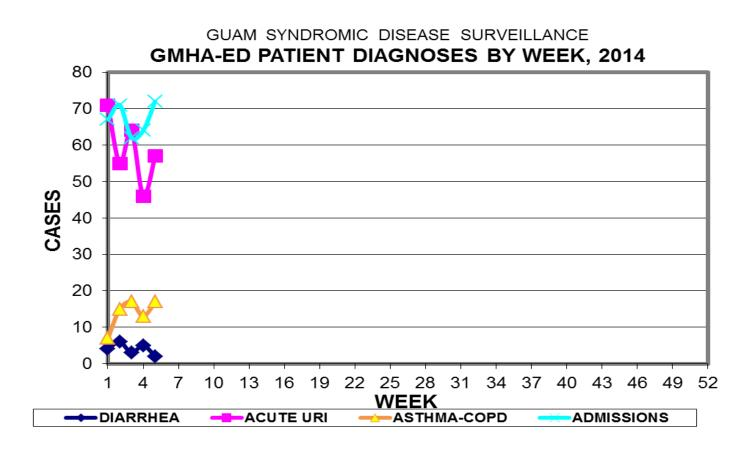
#### **GUAM EPIDEMIOLOGY NEWSLETTER**

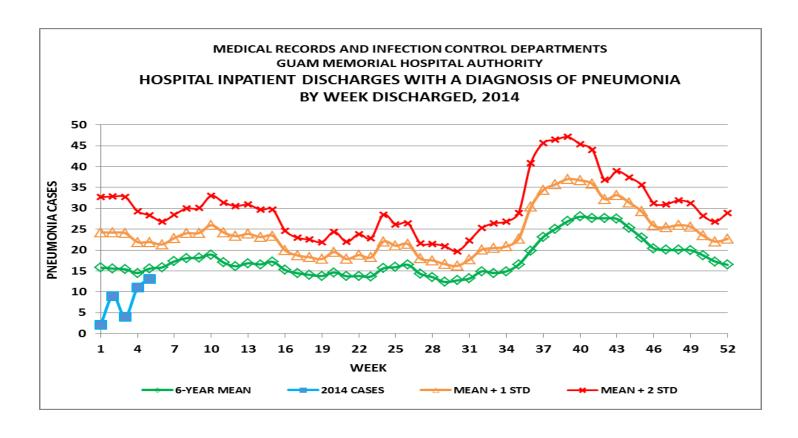
REPORT FOR WEEK ENDING: 2/1/2014 (Reporting week 2014-5)

#### **GUAM REPORTS**

#### GUAM ACUTE RESPIRATORY INFECTION SURVEILLANCE 2014; GMHA-EMERGENCY DEPARTMENT PATIENTS BY WEEK SEEN







#### **GUAM SENTINEL PHYSICIAN INFLUENZA SURVEILLANCE**

REPORTS OF INFLUENZA OR INFLUENZA-LIKE ILLNESSES RECEIVED FOR THE WEEK ENDING 2/1/14

Sporadic - Two cases reported by sentinel physicians

(ACTIVITY LEVELS: No activity, Sporadic, Local, Regional, Widespread)

Foreign Quarantine & Enteric Diseases Section Bureau of Communicable Disease Control

**Guam Department of Public Health & Social Services** 

H1N1 INFLUENZA SURVEILLANCE, WEEK 5, 2014
NO CASES OF H1N1 REPORTED FOR WEEK 5

Cumulative 2014: 0 civilian & 0 military cases

INFECTION CONTROL DEPARTMENT GUAM MEMORIAL HOSPITAL AUTHORITY

# HOSPITALIZATIONS FOR INFLUENZA A BY AGE AND MORBIDITY REPORTING WEEK

AGE	1	2	3	4	5	6	7	8	9	10	TOTAL
0-4											
5-18											
19-24											
25-49											
50-64											
65+											
TOTAL	0	0	0	0	0						0

## INFECTION CONTROL DEPARTMENT GUAM MEMORIAL HOSPITAL AUTHORITY

#### GMHA-EMERGENCY DEPARTMENT CLINICAL DIAGNOSES OF INFLUENZA OR FLU-SYNDROME BY WEEK AND PATIENT'S VILLAGE OF RESIDENCE, 2013

(Villages listed geographically from northern-most to southern-most)

#### **WEEK**

VILLAGE	1	2	3	4	5	6	7	8	9	TOTAL	2014 RATE
Yigo	0	1	2	0	1					4	19.28
Dededo	6	4	3	4	2					19	41.84
Tamuning	5	1	0	0	0					6	30.17
Barrigada	2	0	0	1	2					5	55.76
Mangilao	0	0	0	2	0					0	0
M-T-M	2	0	0	1	1					4	58.01
Hagatna	1	0	0	0	0					1	91.46
Agaña Hts	0	0	0	0	1					1	25.99
Sinajana	2	0	0	0	0					2	76.37
Chalan Pago-Ordot	1	1	1	0	0					3	43.53
Asan-Maina	0	0	0	0	0					0	0
Piti	0	1	0	0	0					1	68.07
Santa Rita	0	0	0	0	0					0	0
Agat	0	0	0	0	1					1	20.13
Yona	0	0	1	0	1					2	30.55
Talofofo	0	0	1	1	1					3	97.37
Inarajan	0	1	0	0	0					1	43.55
Merizo	0	0	1	0	0					0	53.50
Umatac	0	0	0	0	0					0	0
Tourist	0	0	0	0	1					0	
Unknown	0	0	0	0	0					0	
TOTAL	19	9	9	9	11					57	35.40

NOTE: Rate = cases per 100,000 population for the specified period.

#### **GUAM ANIMAL DISEASE (ZOONOSES) REPORTS**

REPORTS RECEIVED FOR THE WEEK ENDING 2/1/2014

Ehrlichiosis – 1 canine

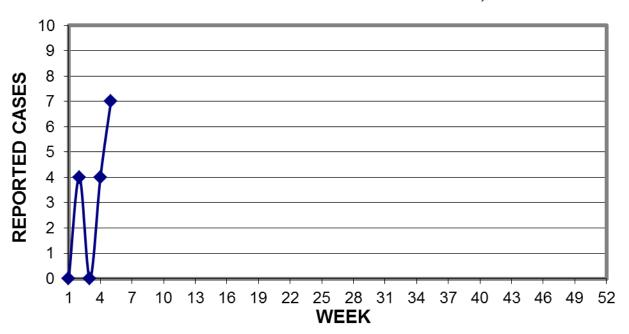
# Bureau of Communicable Disease Control Guam Department of Public Health & Social Services ISLAND-WIDE COMMUNICABLE DISEASE REPORT

REPORTS RECEIVED FOR THE WEEK ENDING 2/1/2014

Chlamyidia trachomatis	21
Conjunctivitis	4
Escherichia coli MDR	2
Gonorrhea	2
Hepatitis C	3
Influenza A	8
Influenza B	2
Klebsiiella pneumoniae MDR	2
MRSA	5
Salmonellosis	1
Scabies	6
Streptococcal sore throat	29
VRE	1

## PREPVENTIVE MEDICINE DEPARTMENT U.S. NAVAL HOSPITAL GUAM

## PNEUMONIA CASES SEEN IN GUAM MILITARY TREATMENT FACILITIES BY WEEK REPORTED, 2014



П