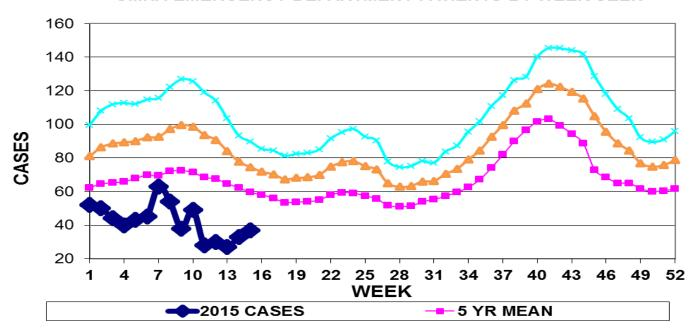
INFECTION CONTROL DEPARTMENT GUAM MEMORIAL HOSPITAL AUTHORITY

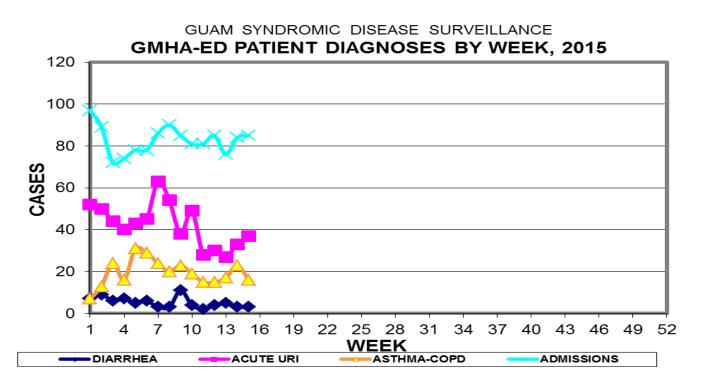
GUAM EPIDEMIOLOGY NEWSLETTER

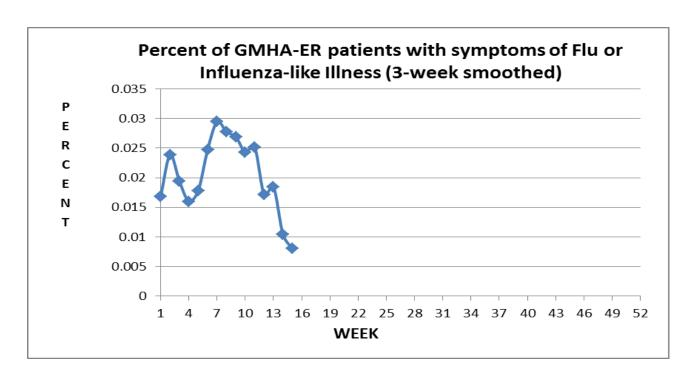
REPORT FOR WEEK ENDING: 4/18/2015 (Reporting week 2015-15)

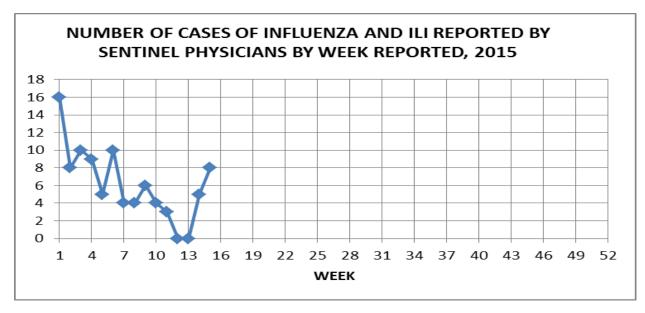
GUAM REPORTS

GUAM ACUTE RESPIRATORY INFECTION SURVEILLANCE 2015; GMHA-EMERGENCY DEPARTMENT PATIENTS BY WEEK SEEN









GUAM SENTINEL PHYSICIAN INFLUENZA SURVEILLANCE

REPORTS OF INFLUENZA OR INFLUENZA-LIKE ILLNESSES
RECEIVED FOR THE WEEK ENDING 4/18/15
Eight cases reported by sentinel physicians

Bureau of Communicable Disease Control

Guam Department of Public Health & Social Services

H1N1 INFLUENZA SURVEILLANCE, WEEK 15 NO CASES OF H1N1 REPORTED FOR WEEK 15

Cumulative 2015: 0 civilian & 0 military cases

INFECTION CONTROL DEPARTMENT GUAM MEMORIAL HOSPITAL AUTHORITY

HOSPITALIZATIONS FOR INFLUENZA A BY AGE AND MORBIDITY REPORTING WEEK, 2015

AGE	3	4	5	6	7	8	9	10	11	12	13	14	TOTAL
0-4								1					1
5-18													
19-24													
25-49													
50-64													
65+													
TOTAL	0	0	0	0	0	0	0	1	0	0	0	0	1

Bureau of Communicable Disease Control Guam Department of Public Health & Social Services ISLAND-WIDE COMMUNICABLE DISEASE REPORT

REPORTS RECEIVED DURING THE WEEK ENDING 4/18/2015

Chlamydia trachomatis	48
Citrobacter freundii MDR	1
Clostridium difficile	1
Conjunctivitis	7
E. coli MDR	2
Gonorrhea	2
Hepatitis B	3
Hepatitis C	2
HPV	3
Klebsiella pneumoniae MDR	2
MRSA	20
Pertussis	1
Salmonellosos	1
Scabies	16
Shigellosis	1
Streptococcal sore throat	11
Varicella	6

INFECTION CONTROL DEPARTMENT GUAM MEMORIAL HOSPITAL AUTHORITY

GMHA-EMERGENCY DEPARTMENT CLINICAL DIAGNOSES OF INFLUENZA OR FLU-SYNDROME BY WEEK AND PATIENT'S VILLAGE OF RESIDENCE, 2015

(Villages listed geographically from northern-most to southern-most)

WEEK

VILLAGE	6	7	8	9	10	11	12	13	14	15	TOTAL	2015 RATE
Yigo	2	1	2	1	5	1	1	0	1	1	22	105.51
Dededo	4	6	3	3	4	2	3	1	4	2	42	92.05
Tamuning	0	1	3	1	2	1	0	0	1	0	13	65.05
Barrigada	1	1	0	2	0	0	0	0	1	1	8	88.79
Mangilao	1	1	0	0	2	1	1	0	1	1	11	71.33
Mongmong-T-M	1	1	1	1	0	0	3	0	2	0	14	202.05
Hagatña	0	1	0	0	0	0	0	0	0	0	1	93.72
Agaña Heights	0	0	0	0	0	0	0	0	0	0	0	0.00
Sinajana	0	1	0	0	1	0	0	0	0	1	3	114.03
Chalan Pago-Ordot	0	0	1	0	0	1	0	0	0	0	3	43.32
Asan-Maina	0	0	0	0	0	0	0	0	0	0	0	0.00
Piti	0	0	0	0	0	0	0	0	0	0	0	0.00
Santa Rita	0	0	1	0	0	0	0	0	0	0	4	64.76
Agat	1	1	0	0	0	0	0	0	0	1	7	140.22
Yona	0	0	1	0	0	0	0	0	0	0	3	45.60
Talofofo	0	0	0	1	0	0	0	0	0	1	2	64.60
Inarajan	0	1	1	0	0	1	0	0	0	0	4	173.31
Merizo	1	0	0	0	0	0	0	0	0	0	5	266.24
Umatac	0	0	0	0	0	0	0	0	0	0	0	0.00
Tourist	1	0	1	0	0	0	1	2	0	0	5	
Unknown	0	1	0	0	0	0	0	0	0	0	1	
TOTAL	12	16	14	9	14	8	9	3	10	8	150	92.72

NOTE: Rate = cases per 100,000 population for the year to date.

INFLUENZA/ILI ACTIVITY LEVEL - Regional (8 villages affected)

(ACTIVITY LEVELS: No activity, Sporadic, Local, Regional, Widespread)

GUAM ANIMAL DISEASE (ZOONOSES) REPORTS

REPORTS RECEIVED FOR THE WEEK ENDING 4/18/2015

Anaplasmosis – 2 canine, Babesiosis – 1 canine, Ehrlichiosis – 2 canine