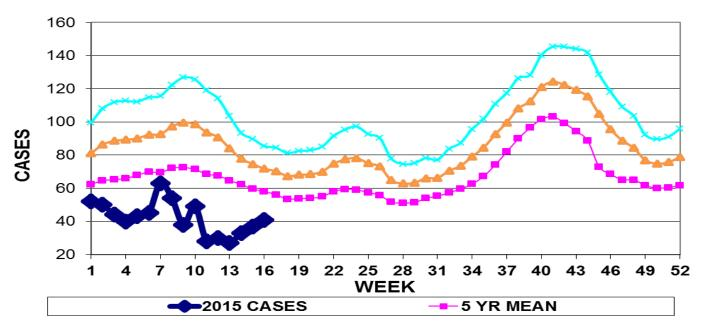
INFECTION CONTROL DEPARTMENT GUAM MEMORIAL HOSPITAL AUTHORITY

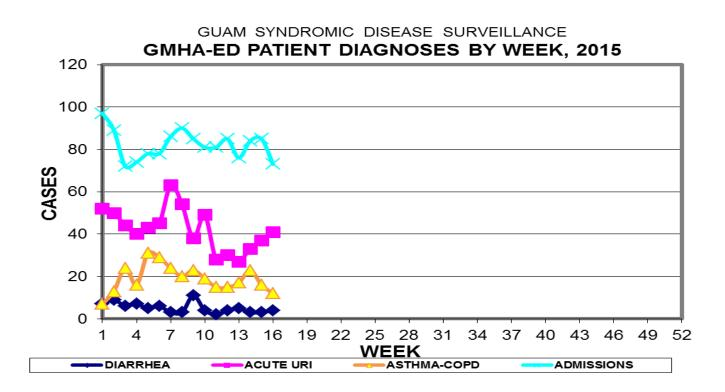
GUAM EPIDEMIOLOGY NEWSLETTER

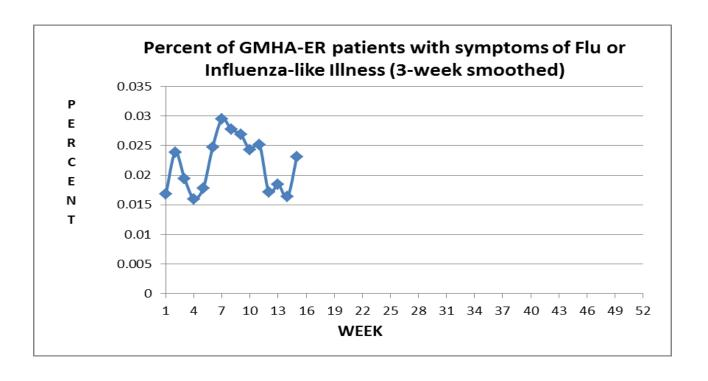
REPORT FOR WEEK ENDING: 4/25/2015 (Reporting week 2015-16)

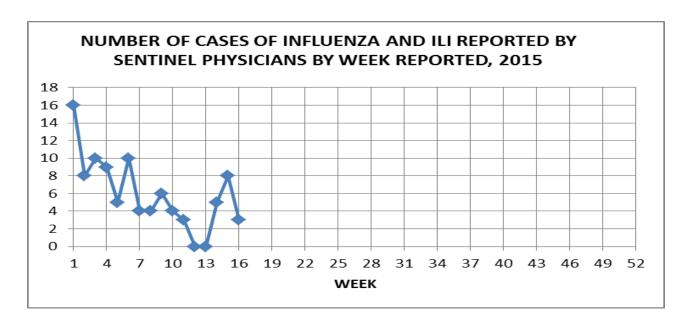
GUAM REPORTS

GUAM ACUTE RESPIRATORY INFECTION SURVEILLANCE 2015; GMHA-EMERGENCY DEPARTMENT PATIENTS BY WEEK SEEN









GUAM SENTINEL PHYSICIAN INFLUENZA SURVEILLANCE

REPORTS OF INFLUENZA OR INFLUENZA-LIKE ILLNESSES
RECEIVED FOR THE WEEK ENDING 4/125/15
Three cases reported by sentinel physicians

Bureau of Communicable Disease Control

Guam Department of Public Health & Social Services

H1N1 INFLUENZA SURVEILLANCE, WEEK 16 NO CASES OF H1N1 REPORTED FOR WEEK 16

Cumulative 2015: 0 civilian & 0 military cases

INFECTION CONTROL DEPARTMENT GUAM MEMORIAL HOSPITAL AUTHORITY

HOSPITALIZATIONS FOR INFLUENZA A BY AGE AND MORBIDITY REPORTING WEEK, 2015

AGE	5	6	7	8	9	10	11	12	13	14	15	16	TOTAL
0-4						1							1
5-18													
19-24													
25-49													
50-64													
65+													
TOTAL	0	0	0	0	0	1	0	0	0	0	0	0	1

Bureau of Communicable Disease Control Guam Department of Public Health & Social Services ISLAND-WIDE COMMUNICABLE DISEASE REPORT

REPORTS RECEIVED DURING THE WEEK ENDING 4/25/2016

Acinetobacter MDR	1
Chlamydia trachomatis	31
Clostridium difficile	1
Conjunctivitis	14
E. coli MDR	1
Gonorrhea	1
Hepatitis B	3
Hepatitis C	2
HPV	1
Klebsiella pneumoniae MDR	1
MRSA	14
Salmonellosos	1
Scabies	23
Shigellosis	1
Streptococcal sore throat	5
Varicella	2

INFECTION CONTROL DEPARTMENT GUAM MEMORIAL HOSPITAL AUTHORITY

GMHA-EMERGENCY DEPARTMENT CLINICAL DIAGNOSES OF INFLUENZA OR FLU-SYNDROME BY WEEK AND PATIENT'S VILLAGE OF RESIDENCE, 2015

(Villages listed geographically from northern-most to southern-most)

WEEK

VILLAGE	7	8	9	10	11	12	13	14	15	16	TOTAL	2015 RATE
Yigo	1	2	1	5	1	1	0	1	1	0	22	105.51
Dededo	6	3	3	4	2	3	1	4	2	5	47	103.01
Tamuning	1	3	1	2	1	0	0	1	0	2	15	75.06
Barrigada	1	0	2	0	0	0	0	1	1	0	8	88.79
Mangilao	1	0	0	2	1	1	0	1	1	1	12	77.81
Mongmong-T-M	1	1	1	0	0	3	0	2	0	1	15	216.48
Hagatña	1	0	0	0	0	0	0	0	0	1	2	187.44
Agaña Heights	0	0	0	0	0	0	0	0	0	0	0	0.00
Sinajana	1	0	0	1	0	0	0	0	1	1	4	152.03
Chalan Pago-Ordot	0	1	0	0	1	0	0	0	0	0	3	43.32
Asan-Maina	0	0	0	0	0	0	0	0	0	0	0	0.00
Piti	0	0	0	0	0	0	0	0	0	0	0	0.00
Santa Rita	0	1	0	0	0	0	0	0	0	0	4	64.76
Agat	1	0	0	0	0	0	0	0	1	1	8	160.26
Yona	0	1	0	0	0	0	0	0	0	0	3	45.60
Talofofo	0	0	1	0	0	0	0	0	1	0	2	64.60
Inarajan	1	1	0	0	1	0	0	0	0	0	4	173.31
Merizo	0	0	0	0	0	0	0	0	0	0	5	266.24
Umatac	0	0	0	0	0	0	0	0	0	0	0	0.00
Tourist	0	1	0	0	0	1	2	0	0	0	5	
Unknown	1	0	0	0	0	0	0	0	0	0	1	
TOTAL	16	14	9	14	8	9	3	10	8	12	162	100.13

NOTE: Rate = cases per 100,000 population for the year to date.

INFLUENZA/ILI ACTIVITY LEVEL - Regional (7 villages affected)

(ACTIVITY LEVELS: No activity, Sporadic, Local, Regional, Widespread)

GUAM ANIMAL DISEASE (ZOONOSES) REPORTS

REPORTS RECEIVED FOR THE WEEK ENDING 4/25/2015

Anaplasmosis – 1 canine, Babesiosis – 2 canine