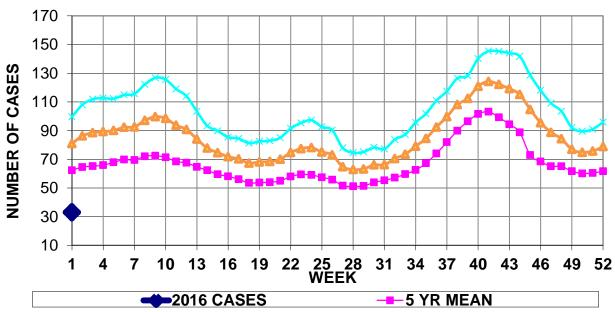
INFECTION CONTROL DEPARTMENT GUAM MEMORIAL HOSPITAL AUTHORITY

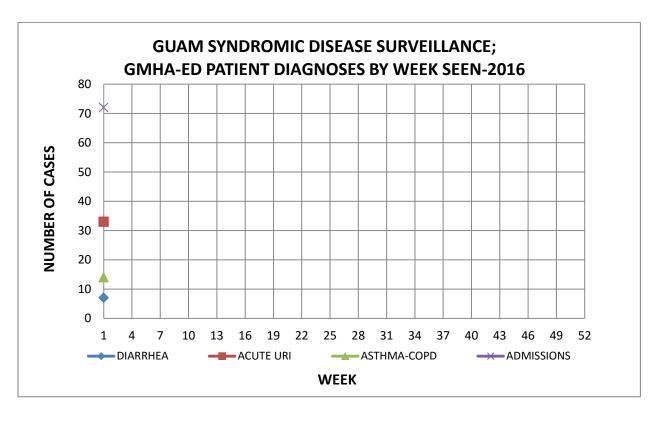
GUAM EPIDEMIOLOGY NEWSLETTER

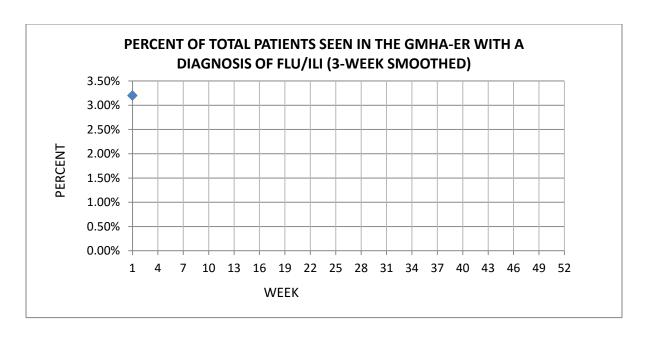
REPORT FOR WEEK ENDING: 1/9/2016 (Reporting week 2016-1)

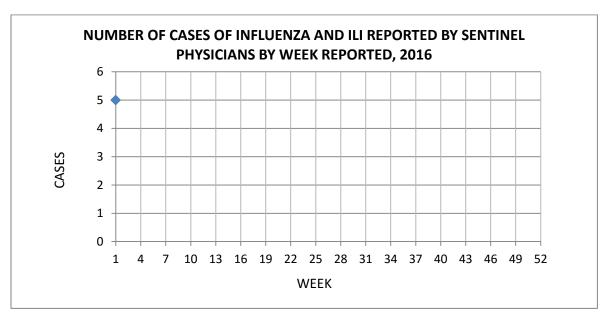
GUAM REPORTS











GUAM SENTINEL PHYSICIAN INFLUENZA SURVEILLANCE

REPORTS OF INFLUENZA OR INFLUENZA-LIKE ILLNESSES RECEIVED FOR THE WEEK ENDING 1/9/16 Five cases reported by sentinel physicians

Bureau of Communicable Disease Control
Guam Department of Public Health & Social Services
H1N1 INFLUENZA SURVEILLANCE, WEEK 1
NO CASES OF H1N1 REPORTED FOR 2016 WEEK 1
Cumulative 2016: 0 civilian & 0 military cases

INFECTION CONTROL DEPARTMENT GUAM MEMORIAL HOSPITAL AUTHORITY

HOSPITALIZATIONS FOR INFLUENZA A BY AGE AND MORBIDITY REPORTING WEEK, 2016

AGE	1	2	3	4	5	6	7	8	9	10	TOTAL
0-4											
5-18											
19-24											
25-49											
50-64											
65+											
TOTAL	0										0

Bureau of Communicable Disease Control Guam Department of Public Health & Social Services ISLAND-WIDE COMMUNICABLE DISEASE REPORT

REPORTS RECEIVED DURING THE WEEK ENDING 1/9/2016

Acinetobacter baumannii MDR	4
Chickenpox	1
Chlamydia trachomatis	8
Conjunctivitis	7
E. coli MDR, ESBL+	2
Gonorrhea	2
Hepatitis C	2
Influenza A	2
Influenza B	1
Klebsiella pneumoniae MDR, ESBL+	1
Leptospirosis	1
MRSA	9
Mycobacterium complex	1
Scabies	9
Shigellosis	2
Streptococcal sore throat	11
Streptococcal disease, other	2
Syphilis, primary	1
Syphilis, late latent	1
Tuberculosis	4
VRE	2

INFECTION CONTROL DEPARTMENT GUAM MEMORIAL HOSPITAL AUTHORITY

GMHA-EMERGENCY DEPARTMENT CLINICAL DIAGNOSES OF INFLUENZA OR FLU-SYNDROME BY WEEK AND PATIENT'S VILLAGE OF RESIDENCE, 2015

(Villages listed geographically from northern-most to southern-most)

WEEK

	1	1					71717	1	1			T
VILLAGE	1	2	3	4	5	6	7	8	9	10	TOTAL	2016 RATE
Yigo	0										0	0
Dededo	1										1	2.18
Tamuning	0										0	0
Barrigada	0										0	0
Mangilao	0										0	0
Mongmong-T-M	1										1	14.35
Hagatña	0										0	0
Agaña Heights	0										0	0
Sinajana	1										1	37.78
Chalan Pago-Ordot	0										0	0
Asan-Maina	0										0	0
Piti	0										0	0
Santa Rita	1										1	16.01
Agat	2										2	39.83
Yona	0										0	0
Talofofo	0										0	0
Inarajan	1										1	43.08
Merizo	0										0	0
Umatac	0										0	0
Tourist	0										0	0
Unknown	0										0	0
TOTAL NOTE: Pate	7										7	

NOTE: Rate = cases per 100,000 population for the year to date.

GMHA-ER INFLUENZA/ILI ACTIVITY LEVEL - REGIONAL (7 villages affected)

(ACTIVITY LEVELS: No activity, Sporadic, Local, Regional, Widespread)

GMHA-ER INFLUENZA/ILI ACTIVITY BY AGE – WEEK 1

GENDER	Total	< 1	1 – 4	5 - 9	10-14	15-19	20-24	25-29	30-39	40-49	50-64	65+	UNK
MALE	2	1	0	0	0	0	0	1	0	0	0	0	0
FEMALE	5	2	1	1	0	0	0	0	0	0	0	1	0
TOTAL	7	3	1	1	0	0	0	1	0	0	0	1	0