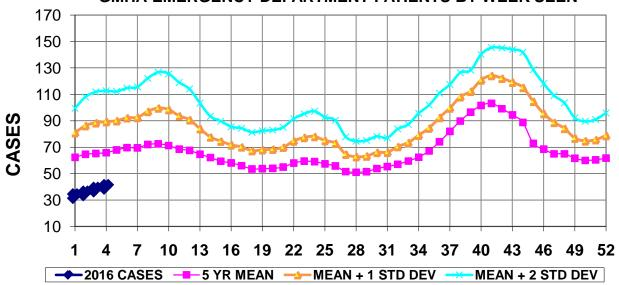
INFECTION CONTROL DEPARTMENT GUAM MEMORIAL HOSPITAL AUTHORITY

GUAM EPIDEMIOLOGYNEWSLETTER

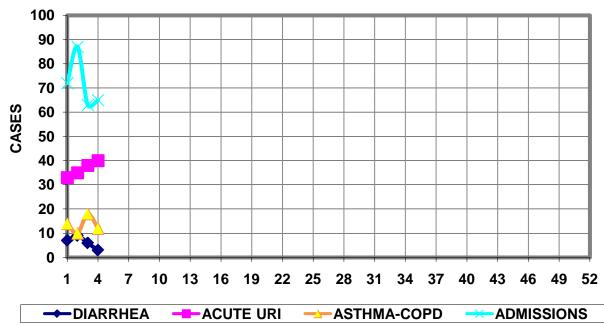
REPORT FOR WEEK ENDING: 1/30/2016 (Reporting week 2016-4)

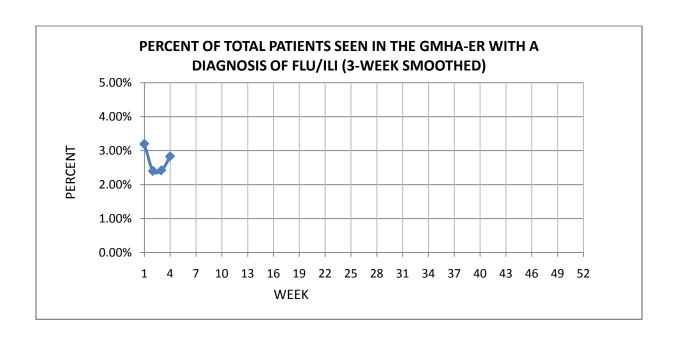
GUAM REPORTS

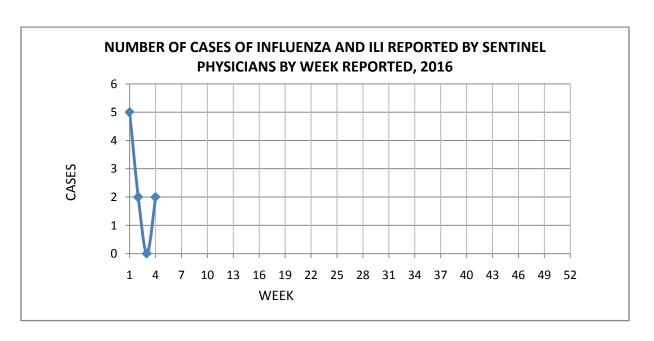
GUAM ACUTE RESPIRATORY INFECTION SURVEILLANCE 2016; GMHA-EMERGENCY DEPARTMENT PATIENTS BY WEEK SEEN



GUAM SYNDROMIC DISEASE SURVEILLANCE GMHA-ED PATIENT DIAGNOSES BY WEEK, 2016







GUAM SENTINEL PHYSICIAN INFLUENZA SURVEILLANCE

REPORTS OF INFLUENZA OR INFLUENZA-LIKE ILLNESSES
RECEIVED FOR THE WEEK ENDING 1/30/16
Two cases reported by sentinel physicians

Bureau of Communicable Disease Control
GuamDepartment of Public Health & Social Services
H1N1 INFLUENZA SURVEILLANCE, WEEK 4
NO CASES OF H1N1 REPORTED FOR 2016 WEEK 4
Cumulative 2016: 0 civilian & 0 military cases

INFECTION CONTROL DEPARTMENTGUAM MEMORIAL HOSPITAL AUTHORITY

HOSPITALIZATIONS FOR INFLUENZA A BY AGE AND MORBIDITY REPORTING WEEK, 2016

AGE	1	2	3	4	5	6	7	8	9	10	TOTAL
0-4											
5-18											
19-24											
25-49											
50-64											
65+											
TOTAL	0	0	0	0							0

Bureau of Communicable Disease Control GuamDepartment of Public Health & Social Services ISLAND-WIDE COMMUNICABLE DISEASE REPORT

REPORTS RECEIVED DURING THE WEEK ENDING 1/30/2016

Acinetobacter baumannii MDR	1
Chlamydia trachomatis	37
Clostridium difficile	1
Conjunctivitis	9
E. coli MDR, ESBL+	3
Gardnerella vaginalis	1
Gonorrhea	8
HPV	7
Hepatitis B	1
Klebsiella pneumoniae MDR, ESBL+	2
MRSA	22
RSV	1
Scabies	7
Streptococcal sore throat	7
Streptococcal disease other than sore throat	2
Tuberculosis	1
VRE	2

INFECTION CONTROL DEPARTMENT GUAM MEMORIAL HOSPITAL AUTHORITY

GMHA-EMERGENCY DEPARTMENT CLINICAL DIAGNOSES OF INFLUENZA OR FLU-SYNDROME BY WEEK AND PATIENT'S VILLAGE OF RESIDENCE, 2015

(Villages listed geographically from northern-most to southern-most)

WEEK

VILLAGE	1	2	3	4	5	6	7	8	9	10	TOTAL	2016RATE
VILLAGE	_					Ů	,			10		2010101112
Yigo	0	1	0	2							3	14.30
Dededo	1	4	3	3							11	23.97
Tamuning	0	0	0	1							1	4.97
Barrigada	0	2	0	0							2	22.07
Mangilao	0	1	1	1							3	19.34
Mongmong-T-M	1	0	1	1							3	43.04
Hagatña	0	0	0	0							0	0
Agaña Heights	0	0	0	1							1	25.71
Sinajana	1	0	0	0							1	37.78
Chalan Pago-Ordot	0	0	0	0							0	0
Asan-Maina	0	0	0	0							0	0
Piti	0	0	0	0							0	0
Santa Rita	1	0	0	0							1	16.01
Agat	2	0	0	0							2	39.83
Yona	0	0	3	1							4	60.44
Talofofo	0	0	0	0							0	0
Inarajan	1	0	0	0							1	43.08
Merizo	0	0	0	0							0	0
Umatac	0	0	0	0							0	0
Tourist	0	1	1	1							3	0
Unknown	0	0	0	0							0	0
TOTAL	7	9	9	11							36	22.12

NOTE: Rate = cases per 100,000 population for the year to date.

GMHA-ER INFLUENZA/ILI ACTIVITY LEVEL - REGIONAL(8 villages affected)

(ACTIVITY LEVELS: No activity, Sporadic, Local, Regional, Widespread)

GMHA-ER INFLUENZA/ILI ACTIVITY BY AGE – WEEK 4

GENDER	Total	< 1	1 – 4	5 - 9	10-14	15-19	20-24	25-29	30-39	40-49	50-64	65+	UNK
MALE	5	1	2	2	0	0	0	0	0	0	0	0	0
FEMALE	6	1	4	0	0	0	0	0	0	0	0	1	0
TOTAL	11	2	6	2	0	0	0	0	0	0	0	1	0