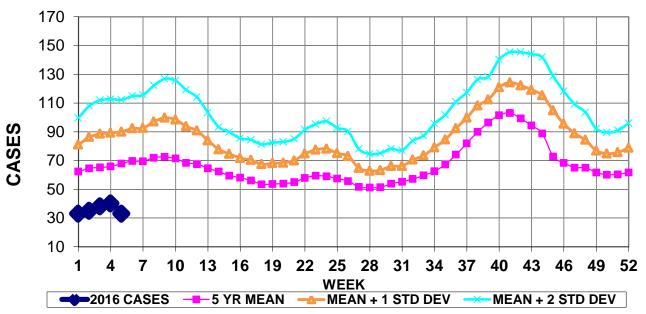
## INFECTION CONTROL DEPARTMENT GUAM MEMORIAL HOSPITAL AUTHORITY

#### **GUAM EPIDEMIOLOGY NEWSLETTER**

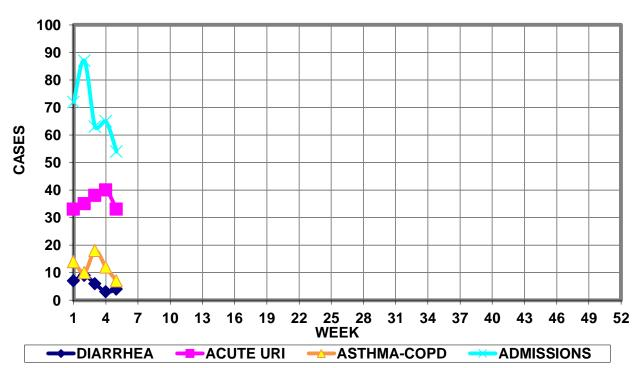
REPORT FOR WEEK ENDING: 2/6/2016 (Reporting week 2016-5)

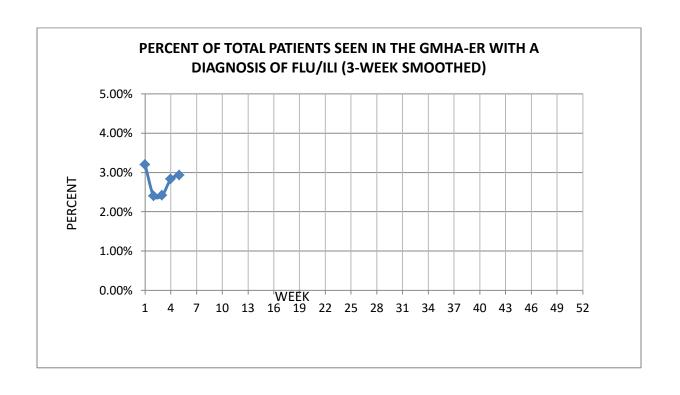
#### **GUAM REPORTS**

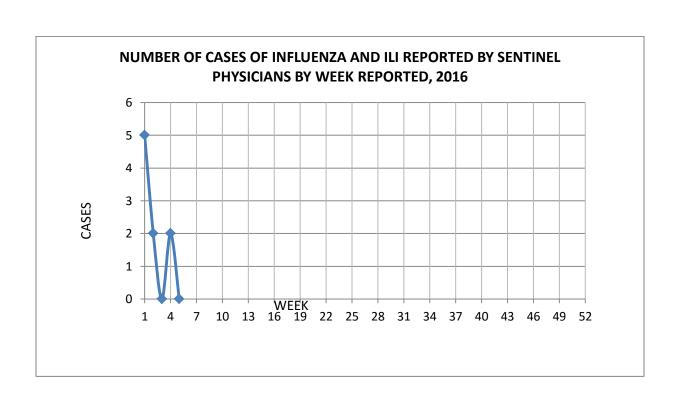
#### GUAM ACUTE RESPIRATORY INFECTION SURVEILLANCE 2016; GMHA-EMERGENCY DEPARTMENT PATIENTS BY WEEK SEEN



# **GUAM SYNDROMIC DISEASE SURVEILLANCE GMHA-ED PATIENT DIAGNOSES BY WEEK, 2016**







#### **GUAM SENTINEL PHYSICIAN INFLUENZA SURVEILLANCE**

REPORTS OF INFLUENZA OR INFLUENZA-LIKE ILLNESSES
RECEIVED FOR THE WEEK ENDING 2/6/16
No cases reported by sentinel physicians

### Bureau of Communicable Disease Control Guam Department of Public Health & Social Services

#### H1N1 INFLUENZA SURVEILLANCE, WEEK 5 NO CASES OF H1N1 REPORTED FOR 2016 WEEK 5 Cumulative 2016: 0 civilian & 0 military cases

#### INFECTION CONTROL DEPARTMENT GUAM MEMORIAL HOSPITAL AUTHORITY

#### HOSPITALIZATIONS FOR INFLUENZA A BY AGE AND MORBIDITY REPORTING WEEK, 2016

AGE	1	2	3	4	5	6	7	8	9	10	TOTAL
0-4											
5-18											
19-24											
25-49											
50-64											
65+											
TOTAL	0	0	0	0	0						0

# Bureau of Communicable Disease Control Guam Department of Public Health & Social Services ISLAND-WIDE COMMUNICABLE DISEASE REPORT

#### REPORTS RECEIVED DURING THE WEEK ENDING 2/6/2016

Acinetobacter baumannii MDR	1
Chlamydia trachomatis	21
Conjunctivitis	3
Dengue fever	1
E. coli ESBL+	2
Gonorrhea	1
Hansen's disease	1
HIV	1
Influenza A	18*
Influenza B	1
Kawasaki syndrome	1
Klebsiella pneumoniae MDR, ESBL+	1
Meningitis, Aseptic	1
MRSA	8
Salmonellois	2
Scabies	10
Streptococcal sore throat	21
Streptococcal disease other than sore throat	3
VRE	1

<sup>\*</sup>Includes tourists from Japan (3) and China (1)

#### INFECTION CONTROL DEPARTMENT GUAM MEMORIAL HOSPITAL AUTHORITY

# GMHA-EMERGENCY DEPARTMENT CLINICAL DIAGNOSES OF INFLUENZA OR FLU-SYNDROME BY WEEK AND PATIENT'S VILLAGE OF RESIDENCE, 2015

(Villages listed geographically from northern-most to southern-most)

#### WEEK

						. ''-	אומוע					
VILLAGE	1	2	3	4	5	6	7	8	9	10	TOTAL	2016 RATE
Yigo	0	1	0	2	1						4	19.07
Dededo	1	4	3	3	1						12	26.15
Tamuning	0	0	0	1	1						2	9.95
Barrigada	0	2	0	0	0						2	25.78
Mangilao	0	1	1	1	1						4	19.34
Mongmong-T-M	1	0	1	1	1						4	57.39
Hagatña	0	0	0	0	0						0	0
Agaña Heights	0	0	0	1	0						1	25.71
Sinajana	1	0	0	0	0						1	37.78
Chalan Pago-Ordot	0	0	0	0	0						0	0
Asan-Maina	0	0	0	0	0						0	0
Piti	0	0	0	0	0						0	0
Santa Rita	1	0	0	0	1						2	32.19
Agat	2	0	0	0	1						3	59.75
Yona	0	0	3	1	0						4	60.44
Talofofo	0	0	0	0	0						0	0
Inarajan	1	0	0	0	0						1	43.08
Merizo	0	0	0	0	1						1	52.94
Umatac	0	0	0	0	0						0	0
Tourist	0	1	1	1	0						3	0
Unknown	0	0	0	0	0						0	0
TOTAL	7	9	9	11	8						44	27.04

NOTE: Rate = cases per 100,000 population for the year to date.

#### GMHA-ER INFLUENZA/ILI ACTIVITY LEVEL - REGIONAL (8 villages affected)

(ACTIVITY LEVELS: No activity, Sporadic, Local, Regional, Widespread)

#### GMHA-ER INFLUENZA/ILI ACTIVITY BY AGE – WEEK 4

GENDER	Total	< 1	1 – 4	5 - 9	10-14	15-19	20-24	25-29	30-39	40-49	50-64	65+	UNK
MALE	6	6	0	0	0	0	0	0	0	0	0	0	0
FEMALE	2	0	2	0	0	0	0	0	0	0	0	0	0
TOTAL	8	2	6	0	0	0	0	0	0	0	0	0	0