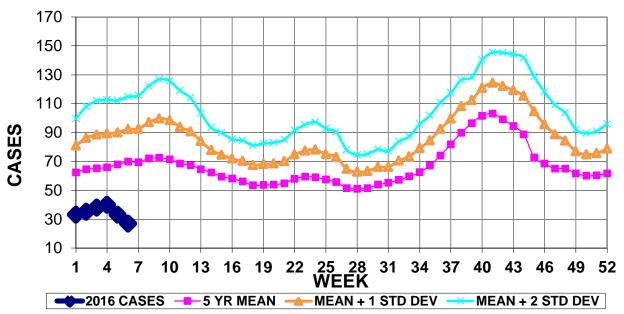
INFECTION CONTROL DEPARTMENT GUAM MEMORIAL HOSPITAL AUTHORITY

GUAM EPIDEMIOLOGY NEWSLETTER

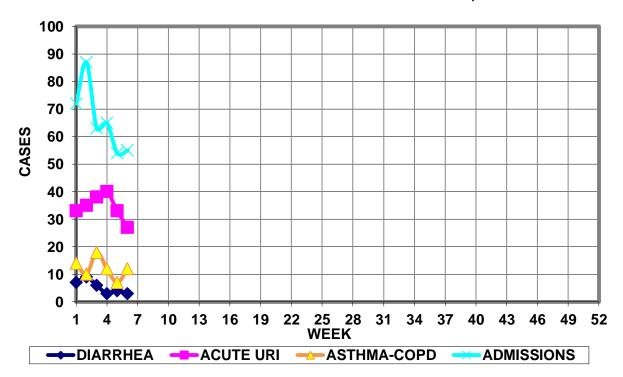
REPORT FOR WEEK ENDING: 2/13/2016 (Reporting week 2016-6)

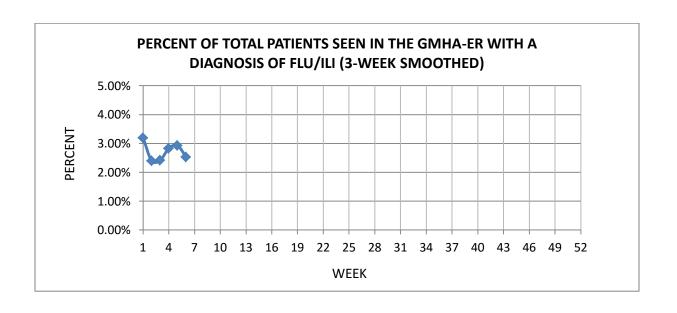
GUAM REPORTS

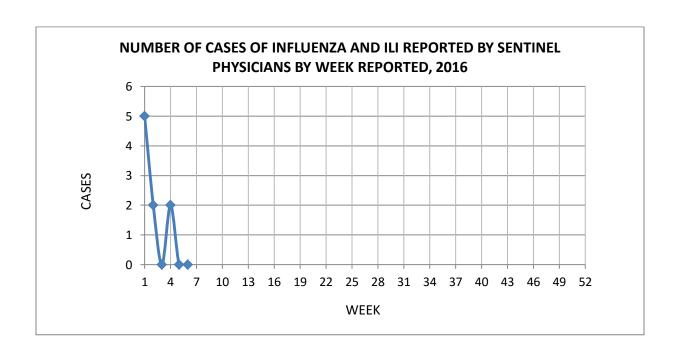
GUAM ACUTE RESPIRATORY INFECTION SURVEILLANCE 2016; GMHA-EMERGENCY DEPARTMENT PATIENTS BY WEEK SEEN



GUAM SYNDROMIC DISEASE SURVEILLANCE GMHA-ED PATIENT DIAGNOSES BY WEEK, 2016







GUAM SENTINEL PHYSICIAN INFLUENZA SURVEILLANCE

REPORTS OF INFLUENZA OR INFLUENZA-LIKE ILLNESSES
RECEIVED FOR THE WEEK ENDING 2/13/16
No cases reported by sentinel physicians

Bureau of Communicable Disease Control
Guam Department of Public Health & Social Services
H1N1 INFLUENZA SURVEILLANCE, WEEK 6
NO CASES OF H1N1 REPORTED FOR 2016 WEEK 6
Cumulative 2016: 0 civilian & 0 military cases

INFECTION CONTROL DEPARTMENT GUAM MEMORIAL HOSPITAL AUTHORITY

HOSPITALIZATIONS FOR INFLUENZA A BY AGE AND MORBIDITY REPORTING WEEK, 2016

AGE	1	2	3	4	5	6	7	8	9	10	TOTAL
0-4											
5-18											
19-24											
25-49											
50-64											
65+											
TOTAL	0	0	0	0	0	0					0

Bureau of Communicable Disease Control Guam Department of Public Health & Social Services ISLAND-WIDE COMMUNICABLE DISEASE REPORT

REPORTS RECEIVED DURING THE WEEK ENDING 2/13/2016

Acinetobacter baumannii Panresistant	3
Chlamydia trachomatis	21
Conjunctivitis	16
E. coli	2
E. coli ESBL+	2
E. coli MDR, ESBL+	4
Gonorrhea	1
HIV	1
Influenza A	1
Klebsiella pneumoniae MDR, ESBL+	1
Meningitis, Aseptic	1
MRSA	7
Shigella flexneri	1
Scabies	8
Streptococcal sore throat	3
VRE	2

INFECTION CONTROL DEPARTMENT GUAM MEMORIAL HOSPITAL AUTHORITY

GMHA-EMERGENCY DEPARTMENT CLINICAL DIAGNOSES OF INFLUENZA OR FLU-SYNDROME BY WEEK AND PATIENT'S VILLAGE OF RESIDENCE, 2015

(Villages listed geographically from northern-most to southern-most)

WEEK

	1	1	1	1	1		אוטוע	1	1	Г		1
VILLAGE	1	2	3	4	5	6	7	8	9	10	TOTAL	2016 RATE
Yigo	0	1	0	2	1	0					4	19.07
Dededo	1	4	3	3	1	1					13	28.32
Tamuning	0	0	0	1	1	0					2	9.95
Barrigada	0	2	0	0	0	1					3	33.10
Mangilao	0	1	1	1	1	0					4	19.34
Mongmong-T-M	1	0	1	1	1	0					4	57.39
Hagatña	0	0	0	0	0	0					0	0
Agaña Heights	0	0	0	1	0	0					1	25.71
Sinajana	1	0	0	0	0	0					1	37.78
Chalan Pago-Ordot	0	0	0	0	0	0					0	0
Asan-Maina	0	0	0	0	0	0					0	0
Piti	0	0	0	0	0	0					0	0
Santa Rita	1	0	0	0	1	0					2	32.19
Agat	2	0	0	0	1	1					4	79.67
Yona	0	0	3	1	0	2					6	90.66
Talofofo	0	0	0	0	0	0					0	0
Inarajan	1	0	0	0	0	0					1	43.08
Merizo	0	0	0	0	1	0					1	52.94
Umatac	0	0	0	0	0	0					0	0
Tourist	0	1	1	1	0	0					3	0
Unknown	0	0	0	0	0	0					0	0
TOTAL	7	9	9	11	8	5					49	30.11

NOTE: Rate = cases per 100,000 population for the year to date.

GMHA-ER INFLUENZA/ILI ACTIVITY LEVEL - LOCAL (4 villages affected)

(ACTIVITY LEVELS: No activity, Sporadic, Local, Regional, Widespread)

GMHA-ER INFLUENZA/ILI ACTIVITY BY AGE – WEEK 6

GENDER	Total	< 1	1 – 4	5 - 9	10-14	15-19	20-24	25-29	30-39	40-49	50-64	65+	UNK
MALE	2	0	2	0	0	0	0	0	0	0	0	0	0
FEMALE	3	0	1	0	0	0	0	0	0	1	1	0	0
TOTAL	5	0	3	0	0	0	0	0	0	1	1	0	0