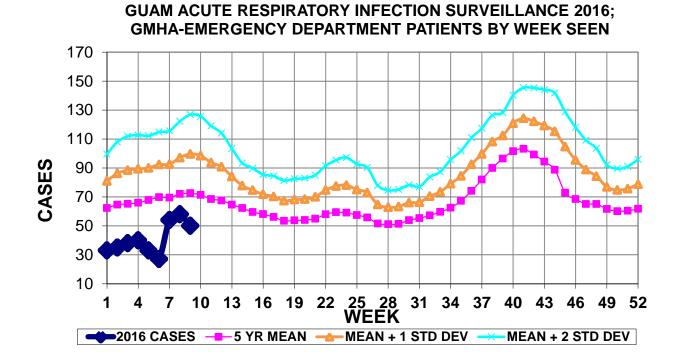
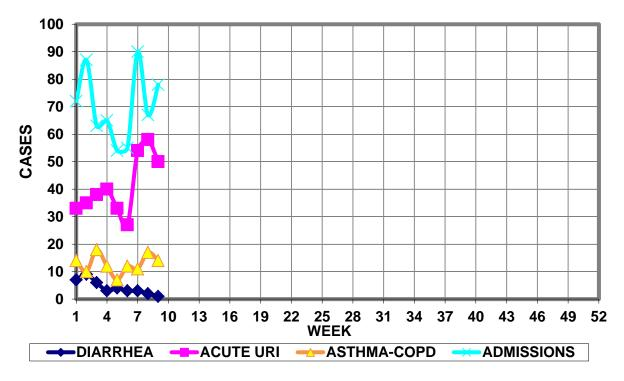
INFECTION CONTROL DEPARTMENT GUAM MEMORIAL HOSPITAL AUTHORITY GUAM EPIDEMIOLOGY NEWSLETTER

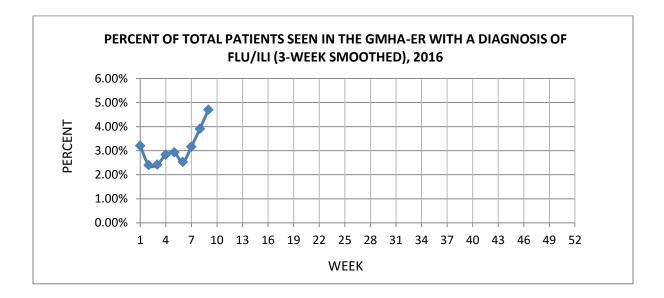
REPORT FOR WEEK ENDING: 3/5/2016 (Reporting week 2016-9)

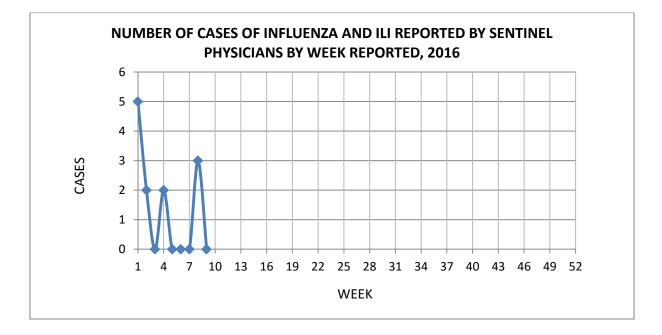
GUAM REPORTS



GUAM SYNDROMIC DISEASE SURVEILLANCE GMHA-ED PATIENT DIAGNOSES BY WEEK, 2016







GUAM SENTINEL PHYSICIAN INFLUENZA SURVEILLANCE

REPORTS OF INFLUENZA OR INFLUENZA-LIKE ILLNESSES RECEIVED FOR THE WEEK ENDING 3/5/16 No cases reported by sentinel physicians

Bureau of Communicable Disease Control Guam Department of Public Health & Social Services H1N1 INFLUENZA SURVEILLANCE NO CASES OF H1N1 REPORTED FOR 2016 WEEK 9 Cumulative 2016: 14 civilian & 0 military cases

INFECTION CONTROL DEPARTMENT GUAM MEMORIAL HOSPITAL AUTHORITY HOSPITALIZATIONS FOR INFLUENZA A BY AGE AND MORBIDITY REPORTING WEEK, 2016

AGE	1	2	3	4	5	6	7	8	9	10	TOTAL
0-4											
5-18											
19-24											
25-49											
50-64											
65+											
TOTAL	0	0	0	0	0	0	0	0	0		0

Bureau of Communicable Disease Control Guam Department of Public Health & Social Services ISLAND-WIDE COMMUNICABLE DISEASE REPORT

REPORTS RECEIVED DURING THE WEEK ENDING 3/5/2016 A haumannii MDR Meropenem resistant 1

A. baumannii MDR, Meropenem resistant	1
Chlamydia trachomatis	29
Conjunctivitis	11
Gonorrhea	3
Hepatitis C	1
Influenza A	12
Influenza B	1
Kawasaki syndrome	1
Klebsiella pneumoniae, MDR, ESBL+	1
Meningitis, unspecified cause	1
MRSA	10
P. aruginosa Meropenem resistant	1
Scabies	11
Streptococcal sore throat	10
Streptococcal disease, other	3
Syphilis (stage unspecified)	3
Tuberculosis, pulmonary	2

INFECTION CONTROL DEPARTMENT GUAM MEMORIAL HOSPITAL AUTHORITY GMHA-EMERGENCY DEPARTMENT CLINICAL DIAGNOSES OF INFLUENZA OR FLU-SYNDROME BY WEEK AND PATIENT'S VILLAGE OF RESIDENCE, 2016

(Villages listed geographically from northern-most to southern-most)

WEEK												
VILLAGE	1	2	3	4	5	6	7	8	9	10	TOTAL	2016 RATE
Yigo	0	1	0	2	1	0	4	1	3		12	57.21
Dededo	1	4	3	3	1	1	3	4	3		23	50.11
Tamuning	0	0	0	1	1	0	1	2	2		7	34.82
Barrigada	0	2	0	0	0	1	2	1	3		9	99.30
Mangilao	0	1	1	1	1	0	3	3	1		11	70.90
Mongmong-T-M	1	0	1	1	1	0	3	2	0		9	129.12
Hagatña	0	0	0	0	0	0	0	0	0		0	0
Agaña Heights	0	0	0	1	0	0	1	0	1		3	77.14
Sinajana	1	0	0	0	0	0	0	0	0		1	37.78
Chalan Pago-Ordot	0	0	0	0	0	0	0	0	4		4	57.41
Asan-Maina	0	0	0	0	0	0	0	0	0		0	0
Piti	0	0	0	0	0	0	1	0	0		1	67.34
Santa Rita	1	0	0	0	1	0	0	0	1		3	48.29
Agat	2	0	0	0	1	1	2	0	0		6	119.50
Yona	0	0	3	1	0	2	0	0	0		6	90.66
Talofofo	0	0	0	0	0	0	0	1	0		1	32.10
Inarajan	1	0	0	0	0	0	1	3	1		6	215.42
Merizo	0	0	0	0	1	0	0	0	0		1	52.94
Umatac	0	0	0	0	0	0	0	0	0		0	0
Tourist	0	1	1	1	0	0	1	0	1		4	
Unknown	0	0	0	0	0	0	0	0	0		0	
TOTAL	7	9	9	11	8	5	22	17	20		88	54.07

WEEK

NOTE: Rate = cases per 100,000 population for the year to date.

GMHA-ER INFLUENZA/ILI ACTIVITY LEVEL - <u>REGIONAL</u> (9 of 19 villages affected) (ACTIVITY LEVELS: No activity, Sporadic, Local, Regional, Widespread)

	OWINA-EK INTEDENZA/IEI ACTIVITT DI AGE – WEEK 3												
GENDER	Total	< 1	1 – 4	5 - 9	10-14	15-19	20-24	25-29	30-39	40-49	50-64	65+	UNK
MALE	15	7	4	2	0	0	0	0	0	0	2	0	0
FEMALE	5	2	1	1	0	0	0	0	0	0	0	1	0
TOTAL	20	9	5	3	0	0	0	0	0	0	2	1	0

GMHA-ER INFLUENZA/ILI ACTIVITY BY AGE – WEEK 9

GUAM ANIMAL DISEASE (ZOONOSES) REPORTS
None reported