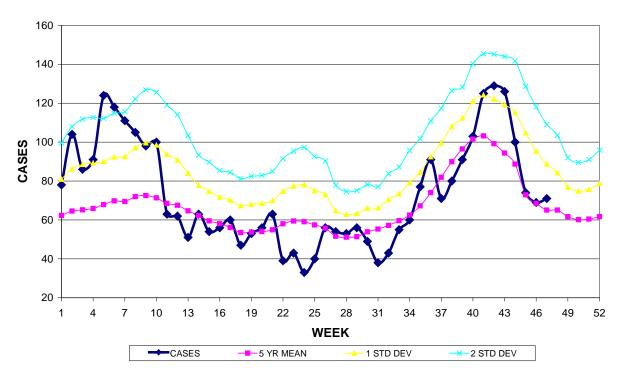
INFECTION CONTROL DEPARTMENT GUAM MEMORIAL HOSPITAL AUTHORITY

GUAM EPIDEMIOLOGY NEWSLETTER

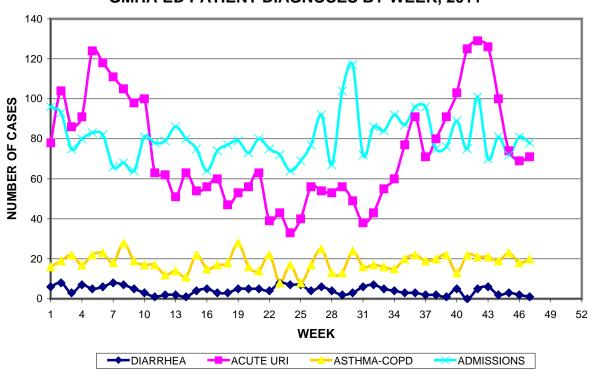
REPORT FOR WEEK ENDING: 11/26/2011 (Reporting week 2011-47) **GUAM REPORTS**

GUAM ACUTE RESPIRATORY INFECTION SURVEILLANCE 2011; GMHA-EMERGENCY DEPARTMENT PATIENTS BY WEEK SEEN



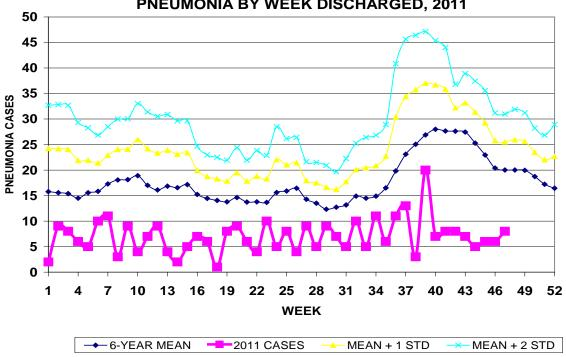
GUAM SYNDROMIC DISEASE SURVEILLANCE

GMHA-ED PATIENT DIAGNOSES BY WEEK, 2011



MEDICAL RECORDS AND INFECTION CONTROL DEPARTMENTS GUAM MEMORIAL HOSPITAL AUTHORITY

HOSPITAL INPATIENT DISCHARGES WITH A DIAGNOSIS OF PNEUMONIA BY WEEK DISCHARGED, 2011



GUAM SENTINEL PHYSICIAN INFLUENZA SURVEILLANCE

REPORTS OF INFLUENZA OR INFLUENZA-LIKE ILLNESSES RECEIVED FOR THE WEEK ENDING 11/26/2011

Sporadic – Two cases reported by sentinel physician

(ACTIVITY LEVELS: No activity, Sporadic, Local, Regional, Widespread)

Foreign Quarantine & Enteric Diseases Section Bureau of Communicable Disease Control

Guam Department of Public Health & Social Services

H1N1 INFLUENZA SURVEILLANCE, WEEK 47, 2011

Cumulative 2011: 2 civilian & 4 military cases NO CASES OF H1N1 REPORTED FOR WEEK 47

INFECTION CONTROL DEPARTMENT GUAM MEMORIAL HOSPITAL AUTHORITY

HOSPITALIZATIONS FOR INFLUENZA A or B BY AGE AND MORBIDITY REPORTING WEEK, 2011

WEEK

AGE	38	39	40	41	42	43	44	45	46	47	TOTAL
0-4											1
5-18											
19-24											
25-49											
50-64											2
65+											
TOTAL	0	0	0	0	0	0	0	0	0	0	3

INFECTION CONTROL DEPARTMENT GUAM MEMORIAL HOSPITAL AUTHORITY

GMHA-EMERGENCY DEPARTMENT CLINICAL DIAGNOSES OF INFLUENZA OR FLU-SYNDROME BY WEEK AND PATIENT'S VILLAGE OF RESIDENCE, 2011

(Villages listed geographically from northern-most to southern-most)

WEEK

WILL A CIE	20	20	40	41	12	42	4.4	4.5	1.0	45	TOTAL	2011 DATE
VILLAGE	38	39	40	41	42	43	44	45	46	47	TOTAL	2011 RATE
Yigo	0	0	3	2	0	2	0	0	0	1	28	121.58
Dededo	0	2	3	5	2	2	0	1	1	0	68	133.78
Tamuning	1	0	0	0	0	1	0	0	0	0	20	93.89
Barrigada	1	1	1	0	0	0	0	0	0	0	12	117.28
Mangilao	0	0	0	0	0	1	0	0	0	0	18	114.32
M-T-M	0	1	0	3	1	0	0	0	0	0	21	303.78
Hagatna	0	0	1	0	0	1	0	0	0	0	6	461.18
Agaña Hts	0	0	0	0	0	0	0	0	0	0	2	42.92
Sinajana	0	0	0	0	0	1	0	1	0	0	5	148.19
Chalan Pago- Ordot	0	0	0	0	0	0	0	0	2	0	10	142.76
Asan- Maina	0	0	0	0	0	0	0	0	0	0	0	0
Piti	0	0	0	0	0	0	0	0	0	0	0	0
Santa Rita	0	0	0	0	0	0	0	0	0	0	4	45.10
Agat	0	2	0	0	0	0	0	0	0	0	5	74.75
Yona	0	0	1	0	0	1	0	0	0	0	13	169.54
Talofofo	0	0	0	0	1	0	0	0	0	0	5	131.51
Inarajan	0	0	0	0	0	0	0	0	0	0	4	110.83
Merizo	0	0	0	0	0	0	0	1	0	0	4	156.37
Umatac	0	0	0	0	0	0	0	0	0	0	0	0
Unknown	0	0	0	0	0	0	0	0	0	0	0	-
TOTAL	2	6	9	10	4	9	0	3	3	1	225	122.90

NOTE: Rate = cases per 100,000 population for the specified period.

GUAM ANIMAL DISEASE (ZOONOSES) REPORTS

REPORTS RECEIVED FOR THE WEEK ENDING 11/19/2611

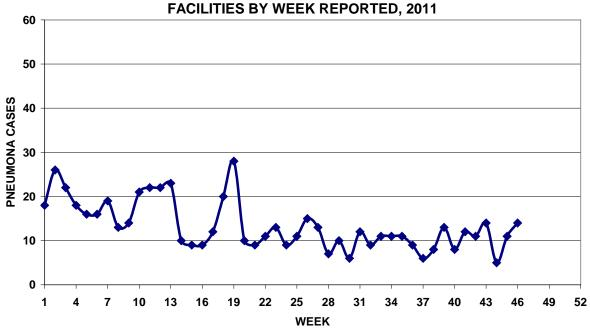
Leptospirosis – 1 canine

Bureau of Communicable Disease Control Guam Department of Public Health & Social Services ISLAND-WIDE COMMUNICABLE DISEASE REPORT REPORTS RECEIVED FOR THE WEEK ENDING 11/26/2011

Chickenpox	2
Chlamydia	25
Conjunctivitis	11
Hepatitis B	1
HSV 1	2
HSV 2	2
MRSA	5
RSV	1
Streptococcal sore throat	9
Syphilis	2

PREVENTIVE MEDICINE DEPARTMENT U.S. NAVAL HOSPITAL GUAM

PNEUMONIA CASES SEEN IN GUAM MILITARY TREATMENT FACILITIES BY WEEK REPORTED. 2011



REGIONAL NEWS

On November 23 Governor Anefal of Yap State issued an Emergency Declaration due to the dengue fever epidemic there which has so far accounted for 560 cases. A Task Force was subsequently created to mobilize a cleanup campaign intended to control mosquito breeding throughout the State. Traditional chief's will take the lead in this effort and be responsible for implementation of the cleanup effort in their respective villages.

Source: Yap State Government