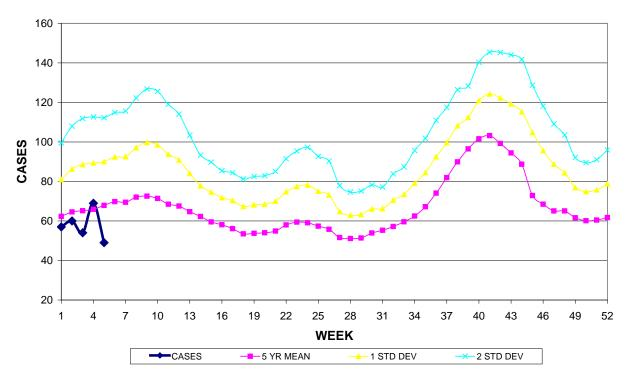
INFECTION CONTROL DEPARTMENT 'GUAM MEMORIAL HOSPITAL AUTHORITY GUAM EPIDEMIOLOGY NEWSLETTER

REPORT FOR WEEK ENDING: 2/4/2012 (Reporting week 2012-5)

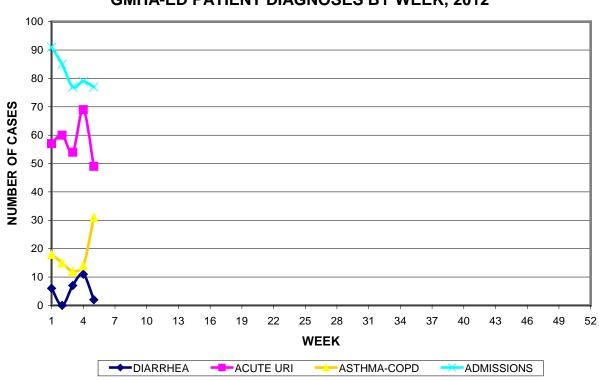
GUAM REPORTS

GUAM ACUTE RESPIRATORY INFECTION SURVEILLANCE 2012; GMHA-EMERGENCY DEPARTMENT PATIENTS BY WEEK SEEN



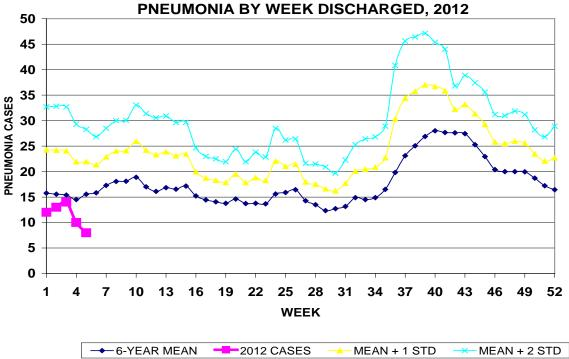
GUAM SYNDROMIC DISEASE SURVEILLANCE

GMHA-ED PATIENT DIAGNOSES BY WEEK, 2012



MEDICAL RECORDS AND INFECTION CONTROL DEPARTMENTS GUAM MEMORIAL HOSPITAL AUTHORITY

HOSPITAL INPATIENT DISCHARGES WITH A DIAGNOSIS OF PNEUMONIA BY WEEK DISCHARGED, 2012



GUAM SENTINEL PHYSICIAN INFLUENZA SURVEILLANCE

REPORTS OF INFLUENZA OR INFLUENZA-LIKE ILLNESSES RECEIVED FOR THE WEEK ENDING 2/4/2012

No activity – No cases reported by sentinel physician

(ACTIVITY LEVELS: No activity, Sporadic, Local, Regional, Widespread)

Foreign Quarantine & Enteric Diseases Section Bureau of Communicable Disease Control

Guam Department of Public Health & Social Services

H1N1 INFLUENZA SURVEILLANCE, WEEK 5, 2012

Cumulative 2012: 0 civilian & 0 military cases
NO CASES OF H1N1 REPORTED FOR WEEK 5

INFECTION CONTROL DEPARTMENT GUAM MEMORIAL HOSPITAL AUTHORITY

HOSPITALIZATIONS FOR INFLUENZA A or B BY AGE AND MORBIDITY REPORTING WEEK, 2012

WEEK

AGE	1	2	3	4	5	6	7	8	9	10	TOTAL
0-4											
5-18											
19-24											
25-49											
50-64											
65+											
TOTAL	0	0	0	0	0						

INFECTION CONTROL DEPARTMENT GUAM MEMORIAL HOSPITAL AUTHORITY

GMHA-EMERGENCY DEPARTMENT CLINICAL DIAGNOSES OF INFLUENZA OR FLU-SYNDROME BY WEEK AND PATIENT'S VILLAGE OF RESIDENCE, 2011

(Villages listed geographically from northern-most to southern-most)

WEEK

VILLAGE	1	2	3	4	5	6	7	8	9	10	TOTAL	2012 RATE
Yigo	1	0	0	0	0						1	4.34
Dededo	0	1	1	2	2						6	11.80
Tamuning	1	1	0	0	0						2	9.39
Barrigada	0	0	0	0	0						0	0.00
Mangilao	0	1	0	0	0						1	6.35
M-T-M	1	0	0	0	0						1	14.47
Hagatna	0	0	0	0	0						0	0.00
Agaña Hts	0	0	0	0	0						0	0.00
Sinajana	0	0	0	0	0						0	0.00
Chalan Pago-Ordot	0	0	0	1	1						2	28.55
Asan-Maina	0	0	0	0	0						0	0.00
Piti	0	0	0	0	0						0	0.00
Santa Rita	0	1	0	1	0						2	22.55
Agat	0	1	0	0	0						1	14.95
Yona	0	1	0	0	0						1	13.04
Talofofo	0	1	0	0	0						1	0.00
Inarajan	0	0	0	0	1						1	27.71
Merizo	0	0	0	0	0						0	0.00
Umatac	0	0	1	1	0						2	190.66
Unknown	0	0	0	0	0						0	0.00
TOTAL	3	7	2	5	4						21	11.47

NOTE: Rate = cases per 100,000 population for the specified period.

GUAM ANIMAL DISEASE (ZOONOSES) REPORTS

REPORTS RECEIVED FOR THE WEEK ENDING 2/4/2012

None reported

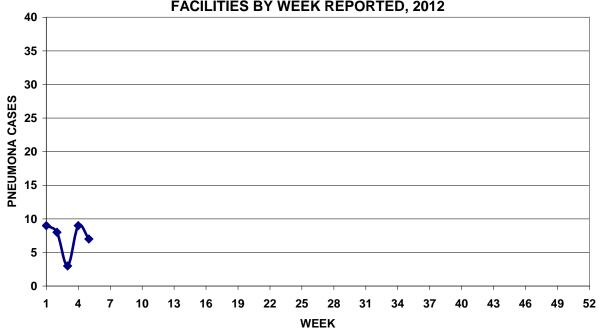
Bureau of Communicable Disease Control Guam Department of Public Health & Social Services ISLAND-WIDE COMMUNICABLE DISEASE REPORT REPORTS RECEIVED FOR THE WEEK ENDING 2/4/2012

Chlamydia	24
Conjunctivitis	16
Gonorrhea	4
Hepatitis B	2
Hepatitis C	1
HPV	5
Influenza A	11 *
MRSA	7
Scombroid poisoning	1
Streptococcal sore throat	9
Syphilis	1
Tuberculosis	1

^{* 8} cases in Japanese tourists, all 11 treated as outpatients

PREVENTIVE MEDICINE DEPARTMENT U.S. NAVAL HOSPITAL GUAM

PNEUMONIA CASES SEEN IN GUAM MILITARY TREATMENT FACILITIES BY WEEK REPORTED, 2012



0